



raymo - clean and silent power

Since its market launch in 2019 RAYMO has immediately become a leading brand among commercial electric mowers. Why was RAYMO so quickly accepted by landscaping professionals around the world? The RAYMO team has approached the machine design concept from a different angle and introduced a completely new machine that takes maximum advantage of the electric drive system (not just a conversion of a conventional mower).

Thanks to its unique features RAYMO tackles some of the most significant issues the landscaping industry faces nowadays - noise, emissions, operator safety, vibration, work on slopes and operating / maintenance cost. At the

same time it delivers an unmatched flexibility with its exchangeable mower decks and power units.

First of all, we believe in silent, zero-emission and sustainable grass-cutting - no matter if it is a home owner, local contractor or municipality doing the work. It is possible to mow quietly, without air pollution and with emphasis on biodiversity.

At RAYMO we have put maximum efforts in creating a commercial machine fit for such a job - modular, fully electric, radio controlled mower that is safe, agile, efficient, silent, clean and inexpensive to operate. The RAYMO TORPEDO mower is extremely low in height allowing you

to access low clearance areas and has an outstanding climbing ability on steep slopes and in undulating terrain. The ZTR steering system in combination with 4WD delivers exceptional driving and manoeuvring properties. Remote control keeps you in a safe distance further reducing your exposure to noise, dust and vibration while you keep an eye on the surrounding environment.

For us, environmental protection, safety and operation costs always come first.

Try RAYMO for yourself. It is an electrifying experience.





what makes raymo the best electric mower?

LOW COST OPERATION / QUICK ROI

Operation cost near to zero, yet at a price point equivalent to conventional commercial petrol or diesel powered mowers. The investment easily returns within a season. Easy operation means high productivity even in difficult terrains.

LOW MAINTENANCE

Minimum of moving parts means reduced wear and prolonged service intervals. Ultimately this leads to significantly lower maintenance cost. No oil checks, no leaking hydraulics. Remote diagnostics over the RAYLINK system simplifies after-sales and cuts both cost and downtime.

RADIO REMOTE CONTROL

Distant machine control brings a large amount of advantages - low machine weight, operator safety, zero vibration, reduced noise and dust exposure, better environment control. RC operation is a perfect match for a great electric mower.

POWERSWAP

The possibility to change power cartridges expands the fields of application as it gives you unlimited operating time. Ease of mind, freedom of movement. Stay flexible, change the power cartridge type anytime in the future.

O TOOT IN TOO TO SELECT TO

EMISSION-FREE OPERATION

City parks, playgrounds, sports fields, residential areas, horticulture farms - just a few examples of places where emission-free mowing will certainly be a preferred choice. Enormous emission reduction in comparison with standard petrol or diesel engines on consumer or commercial mowers.

WORK ON SLOPES

4WD combined with zero-turn steering and extremely low centre of gravity allow RAYMO to operate even on very steep slopes without a risk of tipping over. The climbing ability can be further enhanced by the installation of optional AT tires or FLEXI-SPIKE wheels.

EXTREMELY LOW HEIGHT

Difficulty mowing under solar panels, benches, trampolines, trees or other low clearance obstacles? Not for RAYMO with its super-low height. A perfect tool for landscaping and gardening or vegetation control in various energy parks, especially under PV panels.

LOW NOISE LEVEL

The minimum noise of a fully electric RAYMO makes it a perfect choice for noise sensitive areas (schools, hospitals, hotels, cemeteries, playgrounds, residential areas) as well as quiet hours. No stress for the operator's ear, noise can be as low as a normal conversation.



EXTRAORDINARY MODULARITY



Modularity is something that makes RAYMO truly unique. Not only can the basic TORPEDO tractor / carrier be fitted with various exchangeable mower decks, it can also be equipped with swappable power cartridges (POWERSWAP system). All mower decks and power cartridges are compatible and can be changed anytime in the future allowing you to get the latest upgrades. RAYMO takes modularity to a new level.



FULLY ELECTRIC



UNLIMITED WORKING TIME

Do you require more operating time than one battery pack can offer? No problem at all. The POWERSWAP system enables you to change the batteries within a minute. How does POWERSWAP work? Raymo machines are equipped with a compartment that holds a power cartridge with a battery. You can easily change the whole power cartridge without needing to lift the battery. It only takes a minute. This way you can get all the working time you need.

As batteries can be charged outside the mower, it is possible to simultaneously work with one battery while the other one is being charged. This way you can work 24/7 should it be required.


being charged. This way you can work 24/7 should it be required.

All battery packs were designed by RAYMO and carry high quality automotive grade cells. A bulit-in diagnostic screen allows you to check multiple battery parameters such as the state of charge, state of health, temperature, balance, number of charge cycles and many others. Extra warranty is provided for the batteries.

FULLY ELECTRIC

BATTERY TYPE Li-lon
VOLTAGE 50,4 V
CAPACITY 150 Ah
CARTRIDGE WEIGHT 55 kg

CHARGE TIME (15A STANDARD) 10 hrs CHARGE TIME (25A SMART) 6 hrs CHARGE TIME (50A SMART) 3 hrs





GETTING THE CHARGE BACK

Modularity stands as a pivotal feature for RAYMO, extending beyond just the cutting decks and power packs to encompass the chargers as well. Currently, three charger options are available: BASIC 15A Overnight Charger - This option provides a steady charge overnight, ensuring convenience and reliability. SMART 25A Charger: Incorporating intelligent features, this charger not only delivers efficient charging in 6 hours but also introduces smart functions and programs for enhanced usability. SMART 50A Dual Charger: This advanced charger boasts the capability to achieve a full charge in an impressive 3 hours. It also includes a range of intelligent functions and programs to optimize the charging process. Notably, all these chargers are designed to operate with standard wall power, eliminating the need for any additional electric installations. This underscores RAYMO's commitment to user-friendly, adaptable solutions.

STANDARD CHARGER 15A

OUTPUT 15A

900W

INPUT 8A@110V

4A @ 230V

CHARGE TIME 10hrs @ 150Ah

WORKS WITH ALL POWERPACKS
BASIC CHARGE FUNCTION
PLUGS TO STANDARD WALL SOCKET



SMART CHARGER 25A

OUTPUT 25A

1500W

INPUT 14A@110V

7A @ 230V

CHARGE TIME 6hrs @ 150Ah

WORKS WITH SMART POWERPACKS SMART FUNCTIONS / PROGRAMS OPTIMIZED CHARGING PROCESS FASTER CHARGING PLUGS TO STANDARD WALL SOCKET



SMART CHARGER 50A

OUTPUT 50A

3000W

INPUT 2 x 14A @ 110V

2 x 7A @ 230V

CHARGETIME 3hrs @ 150Ah

WORKS WITH SMART POWERPACKS SMART FUNCTIONS / PROGRAMS OPTIMIZED CHARGING PROCESS DUAL SETUP = FAST CHARGING PLUGS TO STANDARD WALL SOCKET



GET ALL THE GRIP YOU NEED

The RAYMO Torpedo is specifically engineered to excel in grass-cutting across diverse terrains. To ensure optimal traction and performance, it offers compatibility with a range of wheels and tires: TURF TIRES: Ideal for sports fields, golf courses, and similar fine applications, providing excellent traction without compromising the surface. ALL-TERRAIN TIRES: Versatile enough to suit almost any application, these tires are well-suited for flat areas with regularly maintained lawns as well as steep slopes with limited traction. Special FLEXI-SPIKE Wheels: Designed for extreme slopes or locations with severely compromised traction, these wheels provide enhanced stability. All these wheel options are fully compatible with RAYMO Torpedo tool carriers, ensuring a seamless integration for varied mowing requirements.

TURF TIRES



ALL-TERRAIN TIRES

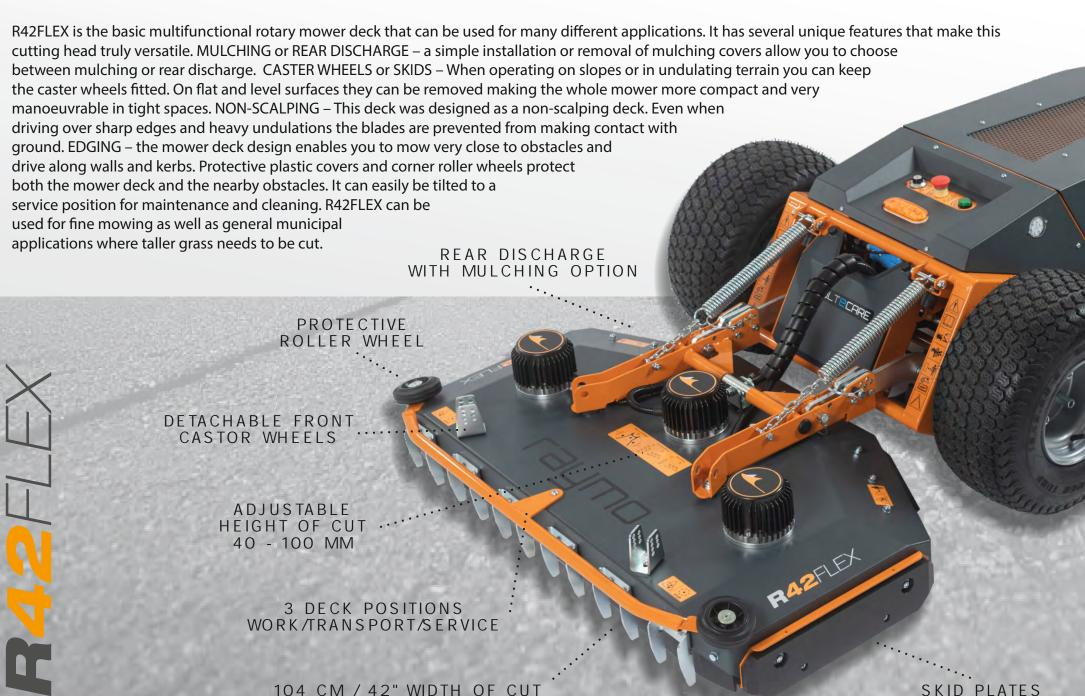


FLEXI-SPIKE WHEELS



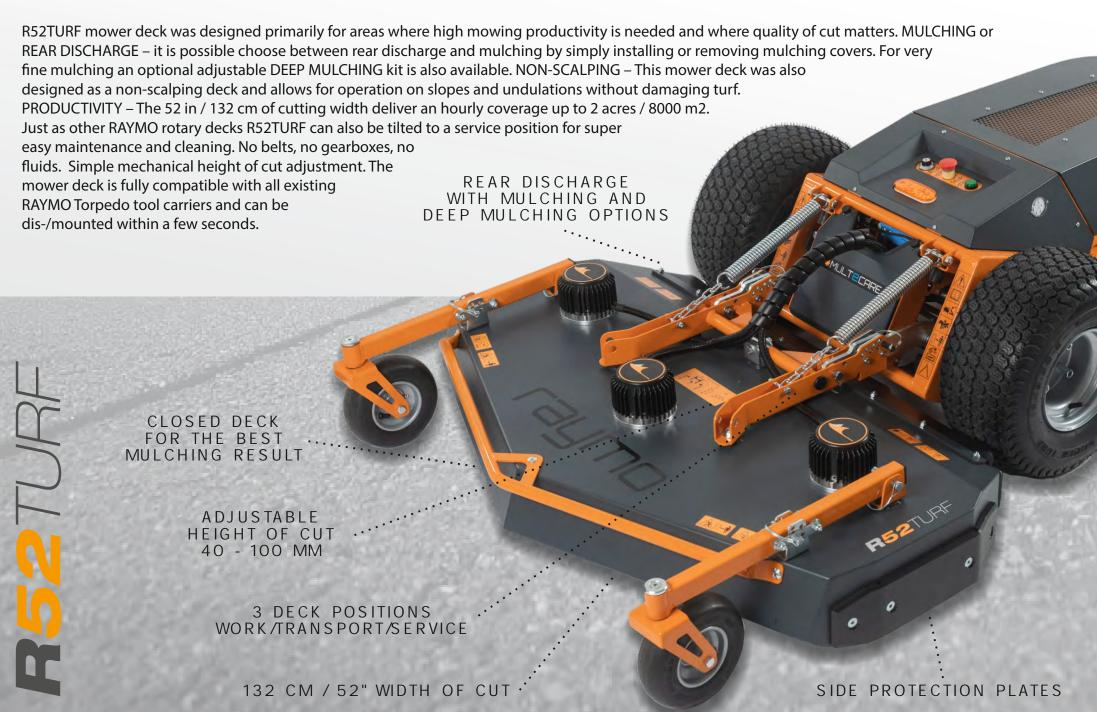


R42FLEX ROTARY MOWER DECK





R52TURF ROTARY MOWER DECK





R48CRAFT ROTARY MOWER DECK





S46FLORIS SICKLE MOWER





R14SFINX SWING ARM POST MOWER

The R14SFINX swing arm/post mower is a specialized attachment designed to work seamlessly with other front-mounted Raymo mower decks, particularly the R48CRAFT rough-cut deck. This side-mounted attachment is connected to the power supply at the rear of the machine, significantly streamlining the mowing process in areas with multiple vertical obstacles such as posts, trees, or guardrails. It proves to be an invaluable addition to Raymo Torpedo mowers deployed in various settings, including solar farms, orchards, vineyards, Christmas tree farms, tree nurseries, or along roads and motorways.



